EUDS Mi Universidad Unit Activity #1 - U2

Nombre del Alumno: jonathan David melgar lopez

Nombre del tema: Unit 1

Parcial: Second

Nombre de la Materia: English I

Nombre del profesor: Juan Manuel Jaime Díaz

Nombre de la Licenciatura:

Cuatrimestre: First

Comitán de Domínguez Chiapas a 07 de octubre de 2024.

Grammar - Prepositions of Place

Prepositions of place are used to show where something is located and they are always found after the principal verb, regardless of the verb tense. These prepositions are most often used with the verb "to be".

Next to (beside)

Meaning: adjacent or by the side of.

Use: "Next to" and "beside" can be used interchangeably as the meaning is the same. The use of one over the other depends on the speaker and the context.

Examples:

The supermarket is <u>next to</u> the bank or The supermarket is <u>beside</u> the bank

Sit next to me or Sit beside me.

By

Meaning: in proximity to, near.

Use: "by" may be used in the same contexts as "Next to" or "beside", but the meaning is closer to "near" rather than directly adjacent.

Examples:

I sit by the window.

Our house is by the river.

BETWEEN

Meaning: in the time or space that separates.

Examples:

The shop is <u>between</u> the bank and the train station.

She is standing <u>between</u> Peter and John.

BEHIND

Meaning: in back of, to the rear of.

Examples:

The church is behind the school.

He is standing behind you.

IN FRONT OF

Meaning: the opposite of behind.

Examples:

The hotel is <u>in front of</u> the station. Laura is standing <u>in front of</u> you.

UNDER

Meaning: below or beneath, implying the object is covered by something.

Examples:

The ball is <u>under</u> the chair.

The dog is <u>under</u> the tree.

IN

Use (place): "In" is used to indicate both open and closed spaces. We use this preposition to indicate that something is included within the limits of something, a closed space or the interior of something in a physical sense. As we can see from the following examples "in" can also be used to indicate the geographical location of something.

Examples:

The cat is in the box.

I found your address in the phone book.

Use (time): is used with months, years, periods of time, seasons and parts of the day.

Examples:

I always run in the mornings.

I will see him <u>in</u> a week.

She was born in 1976.

ΑT

Use (place): "At" is used in front of buildings such as "home", "the airport", "university". It is also used before "to", "bottom", and "the end of" as well as to indicate events such as meetings, parties, concerts, sports events, etc. "At" is also used after the verb "arrive" when we are referring to places other than cities or countries.

Examples:

He is at home.

I always visit my sister <u>at</u> work

She will see him at the theatre

Use (time): We used "At" before the hour or holidays.

Examples:

He runs every morning at 6.

I will see them at Christmas.

ON

Use (place): "On" is used with surfaces, when we are referencing a location within a room, such as the ceiling or the wall, or to indicate that someone is inside a mode of transport or on the floor of a building.

Examples:

The pen is <u>on</u> the table.

They have a photograph of Paris on the wall

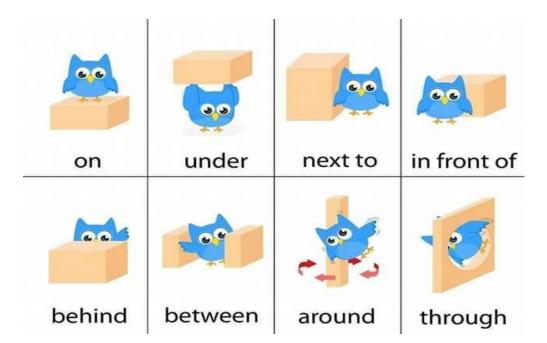
I am on the bus.

Use (time): "ON" is used with days of the week, dates and holidays.

Examples:

They went to Mexico on the first of May.

He runs on Mondays and Fridays.



Encontraras la gramática en español en los siguientes links:

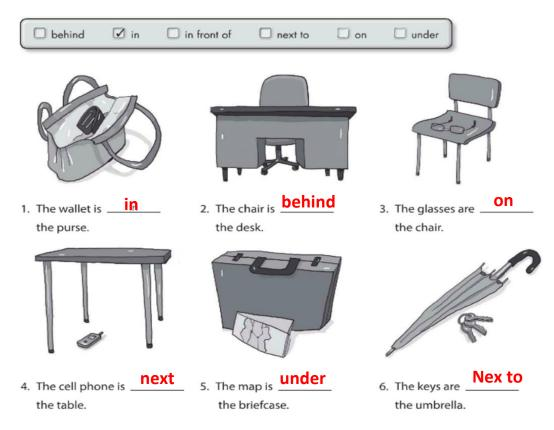
https://www.curso-ingles.com/aprender/cursos/nivel-basico/prepositions/prepositions

https://www.curso-ingles.com/aprender/cursos/nivel-basico/prepositions/prepositions-of-place

Exercise 1. Complete these sentences – Completa las siguientes oraciones, revisa el ejemplo.



Exercise 2. Complete these sentences – Completa las siguientes oraciones, revisa el ejemplo.



Exercise 3. Write questions and answers about the things in the parentheses – escribe preguntas y sus respuestas acerca de las cosas en parentesis.

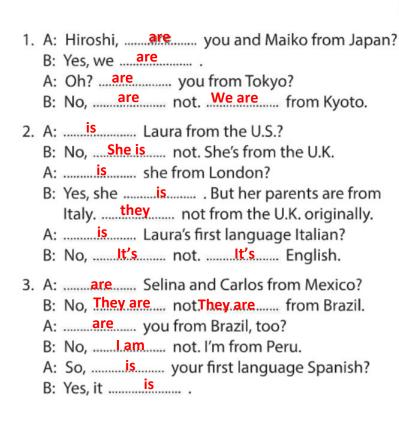


(keys)	ans	4. A:	(briefcase)	Where is the briefcase?	A: <u>\</u>	1.
	ans	B:		It's next to the television.	B: <u>lt</u>	
(camera)	ans	5. A:	(books)	ans	A: _	2.
,	ans	B:	,	ans	B: _	
(sunglasses)	ans		(cell phone)	ans		3.
(,5ag.a5555)	ans	B:	(0011 p.1.0110)	ans	B: _	
		J			-	

GRAMMAR – Negative statements and yes/no questions with be

Negative statements and yes/no questions with be 0 l'm I'm not from New York. Are you from California? not. I am. you're You're not late. Am I early? you are. not. She's not from Russia. Is she from Brazil? she is. she's not. Is he from Chile? He's not from Italy. Yes, he is. No. he's not. It's not English. Is it Korean? it is. it's not. We're not from Japan. Are you from China? we're we are. not. You're not early. Are we late? you are. you're not. They're not in Mexico. **Are they** in Canada? they are. they're not. We're = We are

Exercise 4. Complete the convertation – completa la siguiente conversación.







Negative statements and yes/no questions with be

- ► Use be + not to form negative statements: Ana isn't a student. (NOT: Ana is no a student.)
- You is a singular and a plural pronoun: Are you from Rio? Yes, I am./Yes, we are.

	-	\sim 1					
Exercise	5	()rdena	ICIS	SIGUII	entes	oracione	ς
LXCI CISC	•	CIGOTIG	103	31901	011103	CIGCIOIIO	J.

1.	in California / not / New York City / is New York City is not in California.
2.	London / not / from / we're We're not from london
3.	not / you and Tim / in my class / are Are not in my class you and tim
4.	is / my first language / Spanish / not My first language not is spanish
5.	from / my mother / not / is / Seoul My mather not is from seoul
6.	my keys / not / are / they Are they not my keys

Exercise 6. Ordena las siguientes oraciones.

1.	A:	Ar	е	you and your	family fror	n Mexico?	
	B:	No,	Is	not	are	. from Guat	emala.
2.	A:	are		your first land	guage Engl	ish?	
	B:	Yes, it	are	My pa	arents	is	from Australia.
3.	A:	are		Kenji and his	friend Japa	nese?	
	B:	Yes,	ls	are. But	are	in the	U.S. now.
4.	A:	res	p	my mother a	nd I late?		
	B:	No,	is	not	is	. early!	