

ACTIVITY #1

FULL NAME: Elizabeth Hernández Santiz

DATE: NOVEMBER 12th

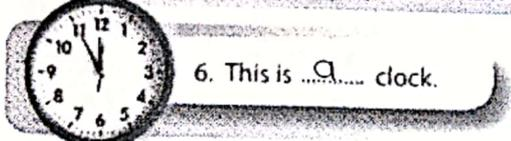
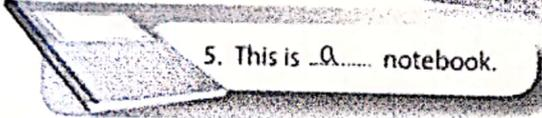
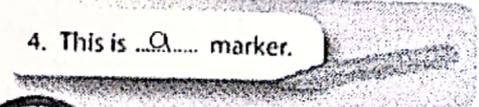
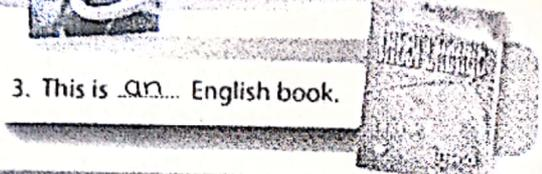
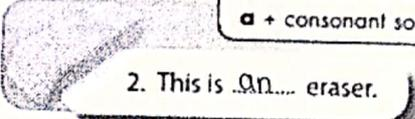
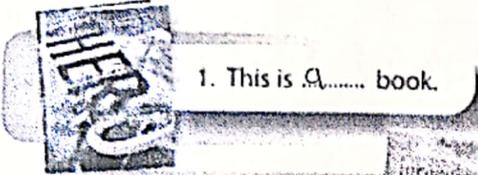
UDS

I.3.- Article a, an

ARTICLES Classroom objects

A Listen. Complete these sentences with *a* or *an*.

articles
an + vowel sound
a + consonant sound



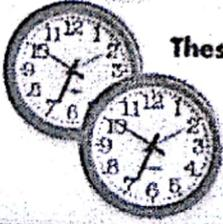
out of

I.4.- Use of This and These / It and They

esto/esta Estos Estas

THIS/THAT, THESE/THOSE

This is a clock. 

These are clocks. 

What's this? It's an earring. 

What are these? They're earrings. 

It's = It is
They're = They are

~~NOVEMBER 12 2020~~


ACTIVITY #1

FULL NAME: Elizabeth Hernández Santiz

DATE: NOVEMBER 12th

UDS


Complete these conversations. Then practice with a partner.



1. A: What are these ?
B: They're keys.



2. A: What is this ?
B: It's a map.



3. A: What are these ?
B: They're school bags.



4. A: What is this ?
B: It's a watch.



5. A: What is this ?
B: It's an umbrella.



6. A: What are these ?
B: They're sunglasses.

1 This/these; it/they; plurals

- ▶ Don't use a contraction with *What + are*: **What are these?** (NOT: *What're these?*)
- ▶ Use *this* with singular nouns: **This is a book.** Use *these* with plural nouns: **These are earrings.**

Circle the correct words.

1. A: What's / What are these?
B: It's / They're my earring / earrings
2. A: What's / What are this?
B: It's / They're / an cell phone
3. A: What's this / these?
B: It's / They're a / an address book.

~~Done~~

~~Done~~

ACTIVITY #1

FULL NAME: Elizabeth Hernández Santiz

DATE: NOVEMBER 12th


UDS

CONVERSATION Oh, no!

ⓐ Listen and practice.

Kate: Oh, no! Where are my car keys?
 Joe: I don't know. Are they in your purse?
 Kate: No, they're not.
 Joe: Maybe they're on the table in the restaurant.

Server: Excuse me. Are these your keys?
 Kate: Yes, they are. Thank you!
 Server: You're welcome. And is this your wallet?
 Kate: Hmm. No, it's not. Where's your wallet, Joe?
 Joe: It's in my pocket. . . . Wait a minute! That *is* my wallet!



1.5.- Prepositions of place



WORD POWER Prepositions; article the

homework


~~12/12~~

ⓐ Listen and practice.

Where are the keys?
 The keys are **in** the box.



in dentro de in front of delante de



behind
detrás de

on
sobre

next to
al lado de
cerca de
junto a

under
debajo de



ACTIVITY #1

FULL NAME: Elizabeth Hernández Santiz

UDS

DATE: NOVEMBER 12th

Complete the questions with this or these. Then answer the questions.




~~ear 12th~~

1. A: What's this ?
B: It's a camera.

2. A: What's this ?
B: it's a clock.

3. A: What are these ?
B: They're earrings.



4. A: What are these ?
B: They're markers.

5. A: What are these ?
B: They are sunglasses.

6. A: What's this ?
B: it's a ID.

Complete the conversation. Use the words in the box.

<input type="checkbox"/> a	<input checked="" type="checkbox"/> 's	<input checked="" type="checkbox"/> this	<input type="checkbox"/> they	<input checked="" type="checkbox"/> you
<input checked="" type="checkbox"/> an	<input checked="" type="checkbox"/> it's	<input checked="" type="checkbox"/> these	<input type="checkbox"/> they're	<input checked="" type="checkbox"/> you're

~~12th~~

Dana: Wow! What's this?

Chris: it's a purse.

Dana: Oh, cool. Thank you, Chris.

Chris: you're welcome.

Eva: Now open this box.

Dana: OK. What 's this?

Eva: It's a scarf.

Dana: Oh, thank you, Eva. And what are these ?

Eva: They 're earrings.

Dana: Thanks! they're great!

Amy: Open this, too!

Dana: Oh, it's an umbrella. Thanks, Amy!

