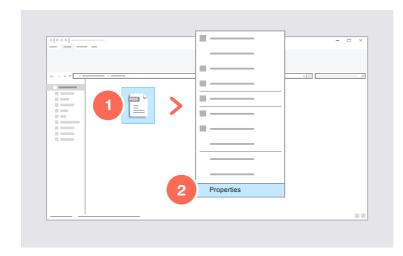
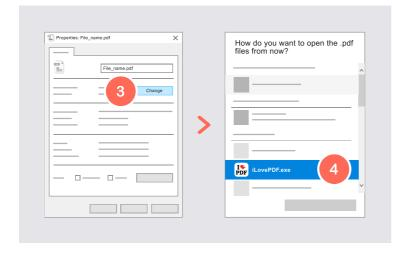
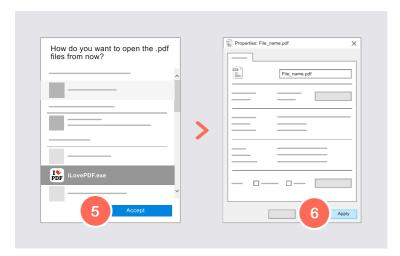


Set iLovePDF as your default PDF App

Read and edit all your PDFs with iLovePDF Desktop







Follow the instructions

Select a PDF file and rightclick on it.



- Select 'Properties' from the menu.
- Olick 'Change' button on the Properties tab.
- 4 Select **'iLovePDF.exe'** from the list.
- of the tab.
- Save changes by clicking 'Apply'.