## **GRAMMAR FOCUS**

Directions O

How do I get to Rockefeller Center? Walk up/Go up Fifth Avenue. Turn left on 49th Street. It's on the right. How can I get to Bryant Park? Walk down/Go down Fifth Avenue. Turn right on 42nd Street. It's on the left.

#### 2 Directions

Walk up/Go up mean the same. Walk down/Go down also mean the same.

Bob doesn't know the city at all. Correct Bob's directions. Write the opposite of what he says.

1.	Dan:	How do I get to the library?
	Bob:	Walk up Park Avenue.
	You:	No. don't walk up Park Avenue. Walk down Park Avenue.
2.	Dan:	How can I get to the park?
	Bob:	Turn right on Main Street.
	You:	No, don't turn right on Main Street. Turn left on Main Street
3.	Dan:	How do I get to the post office?
	Bob:	Go down First Avenue.
	You:	No, don't go down First Avenue. Go Up First Avenue
	Bob:	It's on the left.
	You:	No, it isn't. It's on the right

# ····· Edinburgh's Royal Mile····

#### As you read, follow the route on the map below.



 Start your walking tour at Edinburgh Castle. Climb up 187 steps to the top of Castle Hill for a great view. Then take a tour of the castle.



 Walk down the Royal Mile three blocks to St. Giles Cathedral. Go inside and look at the colorful windows.



 Take a break at Spoon Café. Go down the Royal Mile and turn right on South Bridge. The restaurant is on the left.



 You're almost at the Museum of Childhood, on the right on the Royal Mile. There's a great collection of toys, doils, and games here.



 Continue down the Royal Mile.
 Stop at the Museum of Edinburgh to learn about the history of Scotland's capital.



 End your walking tour in Holyrood Park, right behind the museum.



A Read the tourist information. Where can you . . .?

- 1. rest and eat lunch
- learn about Edinburgh's history
- take a tour
- 4. see beautiful windows
- 5. see old games

Spoon Café
Museum of Edinburgh
Edinburgh Castle
St Giles Cathedral
Museum of Childhood

Complete the conversation. Use the sentences and questions in the box.



#### Complete the sentences with the opposites.

- 1. Don't turn right on Fifth Avenue. Turn \_\_\_\_\_left\_\_\_\_.
- The Waverly Hotel isn't in front of the concert hall. It's \_\_\_\_\_\_ behind \_\_\_\_\_\_ it.
- Don't walk down Columbus Avenue. Walk \_\_\_\_\_ Columbus Avenue.
- 4. The museum isn't on the *left*. It's on the <u>right</u>
- The Empire State Building is far from here, but Central Park is <u>Near from</u> here.
   You can walk there.

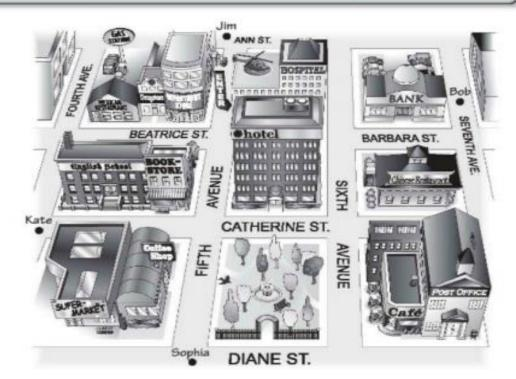


## Look at the map. Give these people directions. Use the phrases and sentences in the box.

 Walk up/Go up . . . Street/Avenue.
 Walk down/Go down . . . Street/Avenue.

 Turn left on . . . Street/Avenue.
 Turn right on . . . Street/Avenue.

 Walk to . . . Street/Avenue.
 It's on the left/right.



Sophia is looking for the Mexican restaurant.

Go up Fifth Avenue. Turn left on Beatrice Street.

Walk to Fourth Avenue. It's on the right.

2. Kate is looking for the post office.

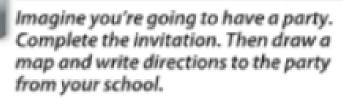
Go up on Catherine Street. Turn right on sixth Avenue.

Turn left on Diane Street. Next to coffe.

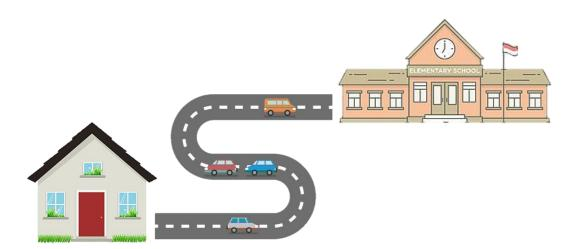
3. Bob is looking for the supermarket.

Go up Seventh Avenue. Turn right on Diane Street, go up and it's next to the coffe shop.

Jim is looking for the bank.
 Go up on Ann St. Turn right on Sixth Avenue. It's on the left.







### Directions to the party

Start at the school. Then

Go up on the highway. Then turn left on Libramiento Norte. Go uo on Libramiento Norte.

When you get to the viewpoint "Los Amorosos" turn right in the first detour. Go up on Libramiento Norte. Then turn right on Av. O Oriente and finally turn right on LL Street.

7