

NOMBRE DEL ALUMNO: CANDELARIA HERNANDEZ AGUILAR

NOMBRE DEL MAESTRO: LGT.CARLOS DANIEL

HERNANDEZ GUILLEN

### **PERSONAL INFORMATION**

MATERIA: INGLES 1

GRADO: PRIMER CUATRIMESTRE

GRUPO: LTS21SSCO120-A

COMITAN, CHIAPAS A 26 DE SEPTIEMBRE DEL 2020

#### PERSONAL INFORMATION

#### Plan

GROUP WORK Discuss these questions.

What is a personal information card? it is a convenient way for recruiters to have your personal information at hand

What information is on a personal information card? What's your full name?

How do you spell your last name?

Where are you from?

Where do you live?

What's your e-mail address?

What's your telephone number?

Are you married or single?

Who do you live whith?

What pictures are on a personal information card?



What colors are on a personal information card? Black, red, porple, grey, orange, Brown, White, pink, Green

A PAIR WORK Interview your partner. Use these questions and your own questions.

What is your name? My name is Mariana López dearcia

What is your address?5ta norte poniente55barrio cruz grande comitan de dominguez

What is your phone number? 9631572440

What is your email address? Lopezdm1999@gmail.com

What is your favorite color? Turqueza

# Workbook

#### Complete the conversations. Use my, your, his, or her.





- 2. A: What's you name?

  B: mv name is Michael.

  A: And what's her name?

  B: mv name is Sarah.

#### Choose the correct responses.

- 1. A: Hi, Daniel.
  - B: Hello.
    - · Hello.
    - It's nice to meet you.
- 2. A: My name is Pam Walker
  - B: \_\_\_ I'm jake williams
    - It's Williams.
    - I'm Jake Williams.
- 3. A: Hello, Yuko. How's it going?
  - B: Fine thanks
    - · Fine, thanks.
    - · Nice to meet you, too.
- 4. A: How do you spell your last name?
  - B: r-n-n-e-r-s
    - R-O-G-E-R-S.
    - It's Rogers.
- 5. A: I'm Rill Delgado It's nice to meet you
  - Nice to meet you, too.
  - It's nice to meet you.



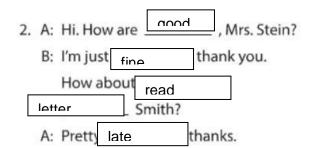
#### Complete the conversations.



1. A: Hello, \_\_Mr. \_\_Jones.

B: \_\_dood \_\_ morning, Susan.
 susan \_\_are you?

Yes mr.iones OK, thank you.







3. A: How's it \_\_\_\_\_\_\_, Tim?B: Great. \_\_\_\_\_\_ are you doing?A: Pretty good.

Complete the conversations. Use the words in the box.
am he's l'm not it's you are l'm is ✓ me you're
1. Debra: Excuse
omplete the conversation. Use the questions in the box.
<ul> <li>What's your name?</li> <li>And what's your email address?</li> <li>What's your phone number?</li> <li>✓ Are you Ashley Nevins?</li> <li>How do you spell your first name?</li> </ul>
Hi. Are you Ashley Nevins?
No, I'm not. What's your name
Corry Moore
How do you spell your firs name
K-E-R-Y.  And how do you spell your last name
M-O-O-R what's your phone

B: It's kmoore19@cup.org.

#### Hello and good-bye!

A Complete the conversations. Use the words in parentheses.

- 1. A: Hi.
  - (Hi. / Excuse me.) How are you?
  - B: I'm fine, thanks.
- 2. A: \_\_\_ Good-bye (Hello. / Good-bye.)
  - B: See you tomorrow.

- Excuse me
  - (Excuse me. / Thank you.) Are you Soo-mi Kim?
  - B: Yes, I am.
- 4. A: Good evening

(Good evening. / Good night.)

B: Hello.

#### What are these things?

A What's in the picture? Write the things.


- 1. a bag
  2. A thread
  a computer
- 4. a cell phone
  book
- 6. briefcase

3.

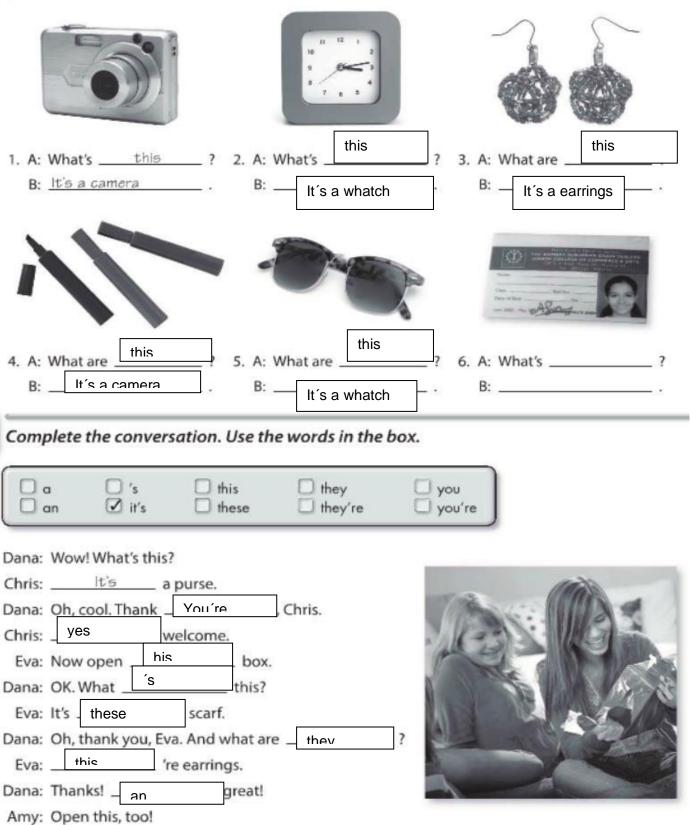
- 7. Hair come
- 8. Trash can

**B** What's in the picture? Write sentences.

- 1. This is a bag.
- 2. This is a computer
  3.
- This a cell phone
- 5. This is a book
- 6. This is a brief case
- 7. \_ This is hair comb
- 8. This is a trash can



# Complete the questions with this or these. Then answer the questions.



umbrella. Thanks, Amy!

Dana: Oh, it's \_

#### Complete the conversations.



1. A: Where \_\_\_\_is \_\_\_ my English dictionary?

B: Is \_\_\_\_\_ in your book bag?

A: No, it's \_\_\_\_\_ .

B: Wait a minute. \_\_\_\_\_ it on the desk?

A: Yes, \_\_\_\_\_ is. Thank you!



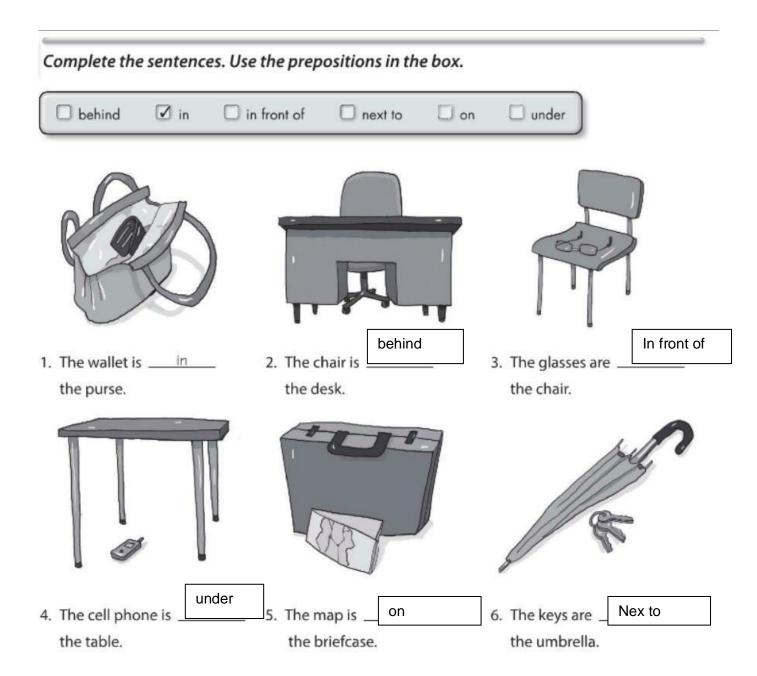
2. A: \_\_\_\_\_ this my newspaper?
B: No, \_\_\_\_ not.
It's my newspaper.
A: Sorry. \_\_\_\_ is my newspaper?
B: Is \_\_\_\_ under your chair?
A: Oh, yes, it \_\_\_\_ . Thanks.



3. A: Where \_\_\_\_\_ my glasses?
 B: Are \_\_\_\_\_ in your purse?
 A: No, they're \_\_\_\_\_ .
 B: \_\_\_\_\_ they on your desk?
 A: Hmm. Yes, \_\_\_\_ are. Thanks.



4. A: \_\_\_\_\_ my pens on your desk?
B: No, \_\_\_\_ not. Sorry.
A: Hmm. \_\_\_\_ are my pens?
B: \_\_\_\_ they in your pocket?
A: Let me see. Yes, they \_\_\_\_ .
Thank you!



## Where are these things?

A Look at the picture. Write questions and answers about the things in parentheses.



1. A: Where is the briefcase?	_ (briefcase)	4. A: Where is the kevs (keys
B: It's next to the television.		B: Top of briefcase
2. A: Where is the books	(books)	5. A: Where is the camera (camera
B: It's under the table		B: In font of the tv
3. A: — Where is the cell phone	(cell phone)	6. A: Where is the sunnlasses (sunglasses
B: Next to bag		B: It's behind the couch