

Nombre de alumno: ROXANA TOMAS DOMINGUEZ

Nombre del profesor: ANA LAURA CULEBRO TORRES

Nombre del trabajo: ACTIVITY # 1

Materia: INGLES

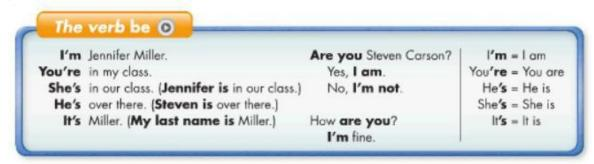
PASIÓN POR EDUCAR

Grado: 1°

Grupo: "A"

Introduction - It's nice to meet you

GRAMMAR FOCUS ®



A Complete the conversation with the correct words in parentheses. Then practice with a partner.

David:	Hello, Jennifer. Howare (is / are) you?
Jennifer:	(She's / I'm) fine, thanks.
	(I'm / It's) sorry – what's your name again?
David:	(He's / It's) David - David Medina.
	That's right! David, this (is / am) Sarah Conner.
	(She's / He's) in our math class.
David:	Hi, Sarah (I'm / It's) nice to meet you.
Sarah:	Hi, David. I think (you're / I'm) in my English class, too
David:	Oh, right! Yes, I (are / am).

2 The verb be

- In questions, the *be* verb comes before the noun or pronoun: **Is he** your teacher?
- Don't use contractions in short answers with Yes: Are you in my class? Yes, I am. (NOT: Yes, I'm.)

Complete the conversations. Use the words in the box.

am	l'm	it's	she's	,
✓ are	lam	I'm not	you	you're

1.		Excuse meAre you Patty Wilson?
	B:	No, Im not she's over there.
	A:	OK. Thanks.
2.		Hi. Are Patty Wilson?
	C:	Yes, I am
	A:	Oh, good Sergio Baez you re in my English class.
	C:	Yes, I am it s nice to meet you, Sergio.

My, your, his, her O

What's **your** name? What's **his** name? What's **her** name?

My name is Taylor. **His** name is Michael. **Her** name is Jennifer. What's = What is

A Complete the conversations. Use my, your, his, or her.





2. A: What's name?
B: name is Michael.
A: And what's name?
B: name is Jennifer.

1 My, your, his, her

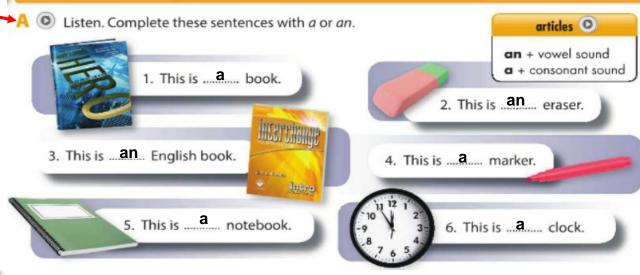
Use his with males and her with females: His name is David. (NOT: Her name is David.) Her name is Maria. (NOT: His name is Maria.)

Complete the conversations with my, your, his, or her.

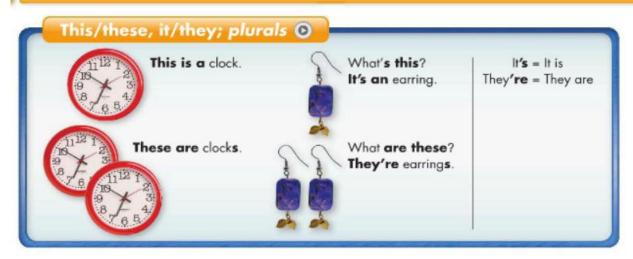
- 1. A: Hello,My...... name is Carlos.
 - B: Hi, Carlos. What's your last name?
 - A: It's Gonzales.
 - B: How do you spellyour last name? Is it G-O-N-Z-A-L-E-Z?
 - A: No, it's G-O-N-Z-A-L-E-S. And what'syour name?
 - B:my...... name is Bill Powers. Nice to meet you.
- 2. A: What's Ms. Robinson's first name?
 - B: her first name is Katherine. her nickname is Katie.
 - A: I'm sorry. What'sher first name again?
 - B: It's Katherine. And what's Mr. Weber's first name?
 - A:his first name is Peter.
 - B: That's right. Andhis nickname is Pete.

TEMA PRINCIPAL: ARTICLES (A/AN) Y DEMONSTRATIVES (THAT, THIS, THOSE, THESE) (HACER LOS EJERCICIOS QUE TIENEN FLECHAS ROJAS)

ARTICLES Classroom objects



GRAMMAR FOCUS ®



Complete these conversations. Then practice with a partner.



- B: They're keys,.....
- 1. A: What are these ? 2. A: What sthis ? B: This is a map
- Are these 3. A: What B: These are backpacks



B: This is a watch





6. A: What Are these ? B: These are sunglasses

Complete the questions with this or these. Then answer the questions.







- 1. A: What's _____ this ____ ?
 - B: It's a camera .
- - B: __This is a clock
- 2. A: What's This ? 3. A: What are These These are earnings







- These are markers
- 4. A: What are These ? 5. A: What are These ? 6. A: What's __
 - B: _____These are sunglasses
- This _____ ?
 - This is ID