

NOMBRE DE ALUMNO: JUAN DANIEL MENDEZ

ARCOS

NOMBRE DEL PROFESOR: LIC. CARLOS DANIEL

HERNANDEZ GUILLEN

NOMBRE DEL TRABAJO: ACTIVIDADES DE INGLES

MATERIA: INGLES I

GRADO: 1 CUATRIMESTRE

GRUPO: A

COMITÁN DE DOMÍNGUEZ CHIAPAS A 27 DE SEPTIEMBRE DEL 2020.

Complete the conversations.



1. A: Hello, Mr. Jones.

B: good morning, Susan.

how are you?

A: Very well OK, thank you.

A: Pretty <u>Until later</u>, thanks.





- 3. A: How's it ___is___ , Tim?
 - B: Great. what are you doing?
 - A: Pretty good.

	te the conversa	tions. Use the w	ords in the	box.	
am are	he's	l'm not	it's me	you you're	
Kevin: Debra: James: Debra: James: Debra:	: Excusem James Lawson? : No,am : Oh,He's : Excuse me : Yes, IIt' : Hi, James. My na Debra Marks. : Oh,he's : That's right : Nice to meet yo	You're sorry. I'm not you s is is in my Englis are nice	e over the James Lawso h class.	n?	
☐ What's	s your name? ow do you spell you Ashley Nevins?			ne box. And what's your emo Vhat's your phone re How do you spell yo	number?
No, I'm n Oh, I'm s	orry	name?	my		
No, I'm n Oh, I'm se Kerry Mo And h K-E-R-R-Y	ot. What's you	r name? r last name? first name	my		

B: It's kmoore19@cup.org.

Hello and good-bye!

A Complete the conversations. Use the	words in	parentheses.
---------------------------------------	----------	--------------

1. A: <u>Hi.</u>

(Hi. / Excuse me.) How are you?

- B: I'm fine, thanks.
- 2. A: See you tomorrow

(Hello. / Good-bye.)

B: See you tomorrow.

3. A: Excuse me thank you

(Excuse me. / Thank you Mare you Soo-mi Kim?

- B: Yes, I am.
- 4. A: Good evening

(Good evening. / Good night.)

B: Hello.

What are these things?

A What's in the picture? Write the things.

- 1. a baq
- a computer
- 3. _____ a kitty
- 4. _____a peine
- 5. _____a book_____
- 6. _____a phone
- 7. ____a porfolio
- 8. _____a porta pencil

B What's in the picture? Write sentences.

- 1. This is a bag.
- 2. ____ This is a computer
- 3. This is a kitty
- 4. _____ This is a
- 5. _____ This is a
- 6. _____ This is a
- 7. _____ This is a porfolio
- 8. ____ This is a porta pencil




Complete the questions with this or these. Then answer the questions.

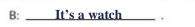






- 1. A: What's _____ ? 2. A: What's ____ ? 3. A: What are ____ this ___ ? B: <u>It's a earrings</u>











- 4. A: What are ____this ___ ? 5. A: What are ____this ___ ? 6. A: What's ____this ___ ? B: It's a bookmarks
 - B: ____It's a lenses_____.
- B: __ It's a newspaper

Complete the conversation. Use the words in the box.

O a	☐ 's	☐ this	☐ they	☐ you
an	☑ it's	☐ these	they're	you're

Dana: Wow! What's this?

Chris: _____it's____ a purse.

Dana: Oh, cool. Thank ________, Chris.

Chris: an welcome.

Eva: Now open ______ box.

Dana: OK. What ____You're___ this?

Eva: It's __these____ scarf.

Dana: Oh, thank you, Eva. And what are _____a

Eva: This 're earrings.


Dana: Thanks! _____ It's ____ great!

Amy: Open this, too!

Dana: Oh, it's <u>They're</u> umbrella. Thanks, Amy!



Complete the sentences. Use the prepositions in the box.





The wallet is ____in ___

the purse.



The chair is <u>In front of</u> the desk.



The glasses are <u>Next to</u>
 the chair.



 The cell phone is <u>under</u> the table.



The map is ____on___the briefcase.



6. The keys are behind the umbrella.

Where are these things?

A Look at the picture. Write questions and answers about the things in parentheses.



1.	A:	Where is the briefcase?	_ (briefcase)	4. A: W	ŀ
	B:	It's next to the television.		B:T	ľ
2.	A:	Where is the books?	(books)	5. A: Wh	e
	B:	This down of la table		B:T	ŀ
3.	A:	Where is the pone?	(cell phone)	6. A: _V	V
	B:	The pone not in ninguna pa	rt	B:	7

4.	A:	Where is the keys?	(keys)
	B:	The keys not in none part	
5.		Where is the camera?	(camera)
	B:	The camera this to tv	441000000000000000000000000000000000000
6.	A:	Where is the sunglasses?	(sunglasses)
	B:	The sunglasses to wallet	