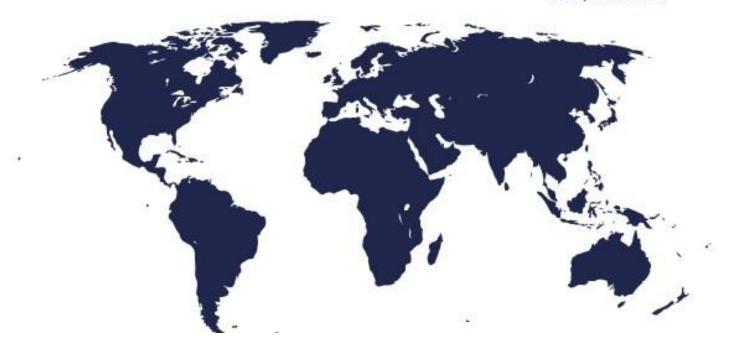


ENGLISH HANDBOOK

Basic English - Level 1
COLLEGE DEGREE

Learning English opens the doors to the world and your future.



Dear Teacher and Student,

It is a great pleasure for me to provide you with this valuable English handbook, which was created to organize your work in order to be more efficient and successful in the classroom. Language is our primary source of communication. It is the system through which we share our ideas and thoughts with others. There are thousands of languages in the world.

Countries have their own national languages in addition to a variety of local languages spoken and understood by their people in different regions. However, English is undoubtedly one of the most spoken ones. There are several factors that make the English language essential to communication in our current time. First of all, it is the most common foreign language. This means that two people who come from different countries (for example, a Mexican and a German) use English as a common language to communicate.

That is why everyone needs to learn English in order to get in touch on an international level. Speaking English will help you communicate with people from countries all over the world, not just English-speaking ones. English is also essential to the field of education.

In fact, in many countries students are taught and encouraged to learn English as a second language as most of the research and studies are written in English. In the same way, at a University level, students study almost all their subjects in English in order to make the material more accessible to international students. What is more, with good understanding and communication in English, you can travel around the world.

As a result, UDS must motivate and encourage students to learn English. Our success lies in the quality and expertise of our teachers. Teachers need to be passionate about their work and to have excellent subject knowledge. It is teaching quality together with student's effort that will determine the future adult's success in life.

I do really hope you will enjoy this handbook and thanks for being part of this successful team!

Sincerely,

Víctor Manuel Albores Alcázar

UDS Owner

TABLE OF CONTENTS

TOPIC 1: Introduction – It's nice to meet youp). 1
TOPIC 1: Workbook p	o. 11
TOPIC 2: Where are you from?p). 19
TOPIC 2: Workbook p	ວ. 29
TOPIC 3: Whose jeans are these?	p. 35
TOPIC 3: Workbook p	ວ. 45
TOPIC 4: What are you doing? r	o. 51
TOPIC 4: Workbook	p. 61
TOPIC 5: My sister works downtown	p. 67
TOPIC 5: Workbook p	ა. 77
Irregular Verbsp). 83
Bibliographyp	. 84

Complete the questions with this or these. Then answer the questions.







1. A:	What's	this	?	2. A:	What's	this	?	3.	A:	What are _these	<u>e</u>	. ?
R-	It's a came	era		R.	lt's a	watch			R.	They are earr	ing	







4. A: What are these ? 5. A: What are these ? 6. A: What's this ?

B:They are some markers . B: Are glasse . B: It's an identification .

Complete the conversation. Use the words in the box.

O a	□ 's	☐ this	☐ they	☐ you
an an	☑ it's	☐ these	they're	you're

Dana: Wow! What's this?

Chris: <u>lt's</u> a purse.

Dana: Oh, cool. Thank ________, Chris.

Chris: <u>they're</u> welcome.

Eva: Now open _____ this ____ box.

Dana: OK. What _____'s ____ this?

Eva: It's ___a ___ scarf.

Dana: Oh, thank you, Eva. And what are __these_____

Eva: They're 're earrings.

Dana: Thanks! __you're____ great!

Amy: Open this, too!

Dana: Oh, it's an umbrella. Thanks, Amy!



Complete the conversations.



- 1. A: Where ____is__ my English dictionary?
 - B: Is ___it___ in your book bag?
 - A: No, it's __not___.
 - B: Wait a minute. _____Is ___ it on the desk?
 - A: Yes, ___it___ is. Thank you!



- 2. A: ____ this my newspaper?
 - B: No, <u>it's</u> not. It's my newspaper.
 - A: Sorry. where is my newspaper?
 - B: Is ____It's__ under your chair?
 - A: Oh, yes, it ___is___ . Thanks.



- 3. A: Where ____ are __ my glasses?
 - B: Are <u>they</u> in your purse?
 - A: No, they're ___not___.
 - B: <u>Are</u> they on your desk?
 - A: Hmm. Yes, ____they are. Thanks.



- A: <u>Are</u> my pens on your desk?
 - B: No, ___they're not. Sorry.
 - A: Hmm. __where_ are my pens?
 - B: ___Are__ they in your pocket?
 - A: Let me see. Yes, they <u>are</u>.

 Thank you!

Complete the sentences. Use the prepositions in the box.



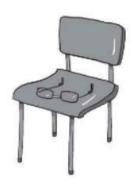


The wallet is ____in ___

the purse.




The chair is <u>behind</u> the desk.



The glasses are on the chair.



 The cell phone is <u>under</u> the table.



 The map is in front of the briefcase.



The keys are <u>next to</u> the umbrella.

Where are these things?

A Look at the picture. Write questions and answers about the things in parentheses.



1.	A:	Where is the briefcase?	_ (briefcase)
	B:	It's next to the television.	
2.	A:	Where are the book?	(books)
	B:	They are under the	
3.	A:	Where is the cell phone?	(cell phone)
	B:	It's inside the bag	

4. A:	Where are the keys?	(keys)
B:	They are on the briefcase	
5. A:	Where is the camera?	(camera)
B:	_lt's on the desk	
6. A:	Where are they sunglases?	(sunglasses)
D.	They are benkind the sofa	

IRREGULAR VERBS

base form	Simple past	past participle	b
be	was/were	been	le
become	became	become	le
begin	began	begun	lo
bite	bit	bit/ bitten	n
bleed	bled	bled	n
break	broke	broken	n
bring	brought	brought	p
build	built	built	p
burn	burned/burnt	burned / burnt	C
buy	bought	bought	re
catch	caught	caught	ri
choose	chose	chosen	ri
come	came	come	ri
cost	cost	cost	r
cut	cut	cut	S
do	did	done	S
draw	drew	drawn	S
dream	dreamed/dreamt	dreamed / dreamt	S
drink	drank	drunk	S
drive	drove	driven	S
eat	ate	eaten	S
fall	fell	fallen	S
feed	fed	fed	S
feel	felt	felt	S
fight	fought	fought	S
find	found	found	S
fit	fit	fit	S
flee	fled	fled	S
fly	flew	flown	S
forbid	forbade	forbidden	S
forget	forgot	forgotten	S
get	got	gotten	S
give	gave	given	t
go	went	gone	t
grow	grew	grown	t
have	had	had	t
hear	heard	heard	t
hit	hit	hit	U
hold	held	held	V
hurt	hurt	hurt	V
keep	kept	kept	V
know	knew	known	V
leave	left	left	

base form	simple past	past participle
lend	lent	lent
let	let	let
lose	lost	lost
make	made	made
mean	meant	meant
meet	met	met
pay	paid	paid
put	put	put
quit	quit	quit
read / rid/	read / red/	read / red/
ride	rode	ridden
ring	rang	rung
rise	rose	risen
run	ran	run
say	said	said
see	saw	seen
sell	sold	sold
send	sent	sent
sew	sewed	sewn
shake	shook	shaken
sing	sang	sung
sit	sat	sat
sleep	slept	slept
speak	spoke	spoken
spend	spent	spent
spread	spread	spread
stand	stood	stood
steal	stole	stolen
stick	stuck	stuck
sting	stung	stung
strike	struck	struck
swim	swam	swum
take	took	taken
teach	taught	taught
tell	told	told
think	thought	thought
throw	threw	thown
understand	understood	understood
wake	woke	woken
wear	wore	worn
win	won	won
write	wrote	written

BIBLIOGRAPHY

-	Richards C Jack., (2013) Interchange Intro. Cambridge.
	No part of this handbook may be reproduced,
	distributed, or transmitted in any form or by any
	means, including photocopying, recording, or other
	electronic or mechanical methods.

}